District 324A1

5

0

-5

-10 -15 8

2015-2016

As of June 2020 Cumulative

2

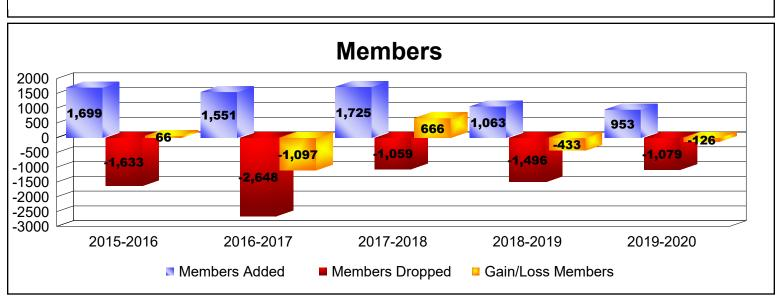
2019-2020

Year	New Clubs	Dropped Clubs	Gain/ Loss Clubs	New Members	Charter Members	Reinstate Members	Transfer Members	Total Member Added	Total Members Dropped	Gain/ Loss Members
2015-2016	8	-7	1	1329	298	55	17	1699	-1633	66
2016-2017	10	-14	-4	1241	251	31	28	1551	-2648	-1097
2017-2018	18	-4	14	1209	452	40	24	1725	-1059	666
2018-2019	9	-5	4	737	282	24	20	1063	-1496	-433
2019-2020	7	-5	2	631	239	63	20	953	-1079	-126
Average	10	-7	3	1029	304	43	22	1398	-1583	-185
Clubs										

9

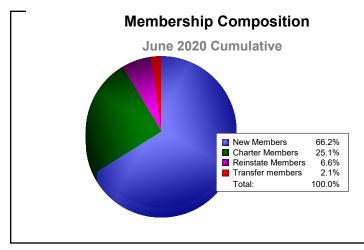
2018-2019

Gain/Loss Clubs



2017-2018

Dropped Clubs



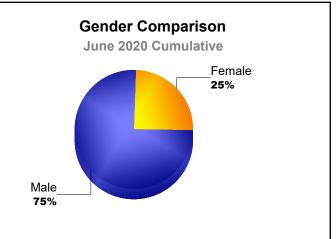
10

-4

-14

2016-2017

New Clubs



7